LOTTUS HIGH SPIN CHAIR

enea

BY Lievore Altherr Molina



Fixed or swivel, Lottus High spin chair has a 4-legged steel structure that comes in chrome or lacquer option in any of our colours and it has a broad range of finishes available: polypropylene shell with or without polypropylene or upholstered seat pad, or fully upholstered one. Furthermore, it is possible to add wing arms, as well as aluminium or natural or stained oak wooden arms.

Structures

- 32x18x2 mm elliptical cold rolled steel tube
- Polypropylene, wood or die-cast aluminium arms L-2630 UNE 38-263
- Die-cast aluminium supports L-2630 UNE 38-263
- Semi-automatic steel robot welding with gas-controlled steel wire input

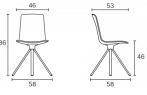
Certificates

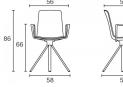
UNE-EN 15373:2007 Strict public assessment 3. UNE-EN 16319:2013. 11012/11013: 1989. ANSI BIFMA X 5.1

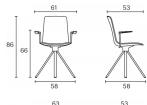
Finishes

- Structure lacquered or chromed (with arms in polypropylene, polished aluminium or chromed).
- Shell in polypropylene, 2D wood or upholstery.
- Seat in polypropylene or upholstery.

Measures











Accessories



pads